# BRUEGEL POLICY CONTRIBUTION

ISSUE 2013/12 SEPTEMBER 2013

# DOES THE EUROPEAN SEMESTER DELIVER THE RIGHT POLICY ADVICE?

ZSOLT DARVAS AND ERKKI VIHRIÄLÄ

### **Highlights**

- The July 2013 European Council recommendations to the euro area recognise a number of fiscal and macrostructural challenges, but do not fully exploit the options made possible by the European economic governance framework. There are particular problems with the Council's suggestions for the euro area as whole, which are not (or not adequately) reflected by the country-specific recommendations. A major drawback is that the Council recommendations do not give sufficient importance to symmetric intra-euro area adjustments. Reference to the euro area's 'aggregate fiscal stance' is empty rhetoric. Insufficient attention is paid to demand management. The most comprehensive recommendations are made on structural reforms.
- The July/August 2013 Article IV IMF recommendations on macroeconomic policies could also have been more ambitious, but they correspond better to the economic situation of the euro area than the Council's recommendations.
- The President of the Eurogroup should continue discussions on the completion of the economic governance framework, including completion of the banking union and the setting-up of a euro-area institution responsible for managing the euro area's aggregate fiscal stance.

Zsolt Darvas (zsolt.darvas@bruegel.org) is a Senior Fellow at Bruegel. Erkki Vihriälä (erkki.vihriala@bruegel.org) is an economist at the Finnish Ministry of Finance. This paper was prepared for the European Parliament's *Economic Dialogue with the President of the Eurogroup*, Jeroen Dijsselbloem, 5 September 2013. The paper benefitted from comments and suggestions from colleagues inside and outside Bruegel, for which the authors are grateful. Copyright remains with the European Parliament at all times.

Telephone +32 2 227 4210 info@bruegel.org

www.bruegel.org





## DOES THE EUROPEAN SEMESTER DELIVER THE RIGHT POLICY ADVICE?

#### ZSOLT DARVAS AND ERKKI VIHRIÄLÄ, SEPTEMBER 2013

#### 1 INTRODUCTION

The European Semester, a yearly cycle of economic policy coordination inaugurated in 2011, lies at the heart of the European Union's new economic governance framework. It starts with the setting of the main priorities by the European Commission in the 'Annual Growth Survey', followed by the submission and assessment of EU member state National Reform Programmes and Stability and Convergence Programmes. It concludes with country-specific recommendations and recommendations for the euro area as a whole.

EU member states are expected to implement the recommendations. The two main EU surveillance procedures, the Excessive Deficit Procedure (EDP) and the Macroeconomic Imbalances Procedure (MIP), are integrated into the European Semester, and noncompliance with the Council recommendations may trigger procedural steps, including sanctions.

The third European Semester was concluded by the Council recommendations on 9 July 2013. In this Briefing Paper, we assess the main fiscal and macro-structural challenges and recommendations for the euro area and its member states. Given the space constraints of this briefing paper, we focus on the main challenges for the euro area

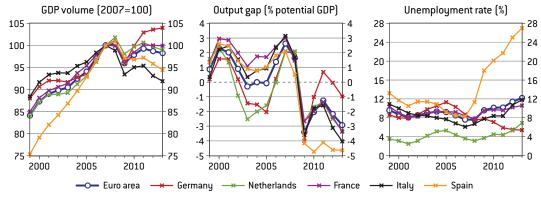
and therefore we cannot assess the recommendations for all 17 euro-area member states<sup>1</sup>. Instead, in addition to recommendations for the euro area as a whole, we assess the recommendations for the euro area's five largest economies: France, Germany, Italy, the Netherlands and Spain. These five countries account for 83 percent of euro-area GDP, meaning that they represent well the diversity of the euro area.

We first characterise the main economic, fiscal and financial conditions in the euro area to present the situation against which the recommendations should be assessed. This is followed by the summary and our assessment of the main recommendations for the euro area as a whole and for the five countries. For comparison, we also report the International Monetary Fund's recommendations in the framework of the Article IV consultations for all five countries and the euro area. Finally, we summarise our conclusions.

## 2 ECONOMIC AND FISCAL DEVELOPMENTS IN THE EURO AREA

The figures in this section highlight the main economic and fiscal developments in the euro area, which provide the basis for assessing the Council's and the IMF's recommendations in the next section.

Figure 1: Main indicators of the economic cycle



Source: European Commission Spring 2013 forecast.

1. See a summary of the
2012 and 2013 recommendations and the European
Commission's assessment
of the implementation of
the 2012 recommendations
in European Parliament
(2013). An independent
assessment of the first two
rounds of the European
Semester can be found in
Hallerberg, Marzinotto and
Wolff (2012a,b).



In 2012, euro-area GDP fell by 0.6 percent. It is expected to continue to fall in 2013, despite the recent positive quarterly growth rate in 201302. The output gap is forecast to widen from -1.2 percent of GDP in 2011 to -2.9 percent in 2013. There is also a growth deceleration in Germany and a forecast widening of the output gap to -1.0 percent in 2013, though arguably, Germany is in the best economic condition among the countries we consider. In the Netherlands, the output gap is expected to widen to -3.6 percent, and to even more in Spain and Italy. The unemployment rate has also increased in all countries except Germany in recent years. Private consumption and private investment have also declined in the euro area during the past two years. Overall, the cyclical position in the whole euro area has clearly worsened since 2011.

The euro area's structural primary budget balance (ie the balance excluding interest payments and cleaned from the impact of the economic cycle and one-time items) is expected to improve from -1.6 percent of GDP in 2010 to 1.7 percent in 2013, reflecting an annual fiscal consolidation effort of 1 percent of GDP per year during the past three years.

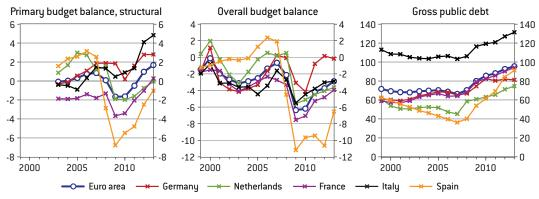
Therefore, a rather significant fiscal consolidation has been implemented at a time when the cyclical position of the euro area has deteriorated considerably. There is no model that claims that this was an optimal policy (see Box 1). Instead, fiscal stabilisation should allow automatic stabilisers to run in a cyclical downturn (in which case the structural deficit remains stable and the actual deficit worsens), or even implement a fiscal stimulus (when the structural deficit also worsens).

The EU's fiscal strategy was based on the conviction that fiscal austerity is needed to restore trust, to limit increases in debt and thereby to lay the foundations for sustainable growth. Undoubtedly, low public debt has great benefits. But premature fiscal consolidation at the euro-area level has side effects, and the need for fiscal consolidation at the country-level varies.

The public-debt-to-GDP ratio is indeed high and rising in Italy and in Spain, and therefore there was no alternative to fiscal consolidation (the only question was its pace). However, debt levels are lower in Germany and the Netherlands and no one questions their sustainability. From 2010 to 2013, Germany consolidated its primary structural balance by about 3 percent of GDP and the Netherlands by about 2 percent of GDP. These two countries have strong policy regimes and more expansive fiscal policies better aligned to their negative output gaps, and the needs of the euro area would have not led to concerns about debt sustainability. As a comparison, the US and Japan continue to borrow at low interest rates despite their much higher public debts and deficits. Therefore, the issue is not a return to 'failed old debtmaking policies' in highly indebted countries, but to ensure fiscal stabilisation at the euro-area level as long as private demand is weak.

Buti and Carnot (2013) challenge some criticisms of the EU's fiscal strategy and essentially conclude that fiscal consolidation was necessary in southern Europe, a conclusion that we agree with. But they are silent on developments of the aggregate fiscal stance of the euro area, which was strongly influenced by the major fiscal consolida-

Figure 2: Main public finance indicators (% GDP)



Source: European Commission Spring 2013 forecast.

04

tion in Germany and other euro-area member states with strong fiscal fundamentals during the past few years. They only note that the fiscal stance of Germany is now broadly neutral: again, this assessment does not consider the implication of the German fiscal stance for the aggregate euro-area fiscal stance at a time when the cyclical position of the euro area is very weak.

The premature aggregate euro-area fiscal consolidation is hindering the deleveraging of the private sector and rendering it more difficult for southern euro-area member states to implement their necessary fiscal consolidation. It is also making more difficult the reduction in intra-euro area current-account imbalances and pushing the euro area to a current account surplus. This last effect can worsen global imbalances<sup>2</sup>.

#### BOX 1: ACADEMIC FINDINGS ON FISCAL STABILISATION, INCLUDING IN A MONETARY UNION

Is fiscal policy needed to stabilise output? If the central bank is not constrained by the zero lower bound on nominal interest rates, the classical models suggest no role for fiscal policy in stabilisation (Mankiw and Weinzierl, 2011). Mankiw and Weinzierl argued further that even if the zero-bound is binding, the central bank can stabilise aggregate demand by committing to future expansionary policy. Krugman (1998) made the same point by arguing that with policy rates at zero, the central bank faces the dilemma of "promising credibly to be irresponsible". If that fails, Mankiw and Weinzerl, and Krugman, agree that expansionary fiscal policy can increase output, although the former note that welfare gains are larger if the fiscal reaction consists of tax changes rather than increased public spending. In practice, central banks do not seem to offset fiscal policy changes completely all the time. Notably Auerbach and Gorodnichenko (2012) found that fiscal policy has significant effects on output, particularly in recessions.

The textbook role for fiscal policy in a multi-country monetary union is to counteract national shocks. Ferrero (2009) argued that countries should respond to idiosyncratic shocks by varying distorting taxation and government debt. Gali and Monacelli (2008) concluded that when the central bank targets aggregate price stability, national fiscal policy to smooth idiosyncratic shocks is desirable both from the viewpoint of the individual country and the entire monetary union. Nevertheless, in the current situation, countries that could most use fiscal policy flexibility do not have, or are at risk of losing, market access. Therefore an important question is whether fiscal expansion in countries with fiscal space would have positive spillover effects and could be used as an (imperfect) substitute. Hebous and Zimmermann (2013) found that the effect on output of a currency union-wide fiscal shock is greater for most countries than the effect of a similarly sized national shock. As the fiscal costs of an aggregate shock are considerably smaller for each single country than the costs of purely domestic expansion, this favours coordination of fiscal policies. However, the impact on particular countries depends on their openness and trade links. For instance, Cwik and Wieland (2011) argued that the spillover effects are quantitatively small.

It is not realistic though to expect first-best coordination of fiscal policies decided by 17 euro-area national parliaments. Therefore, there is on-going discussion about the need for a European federal fiscal authority (Darvas, 2012b; Wolff, 2012). Proponents of this argue that it would act as a stabiliser during an economic downturn. Asdrubali *et al* (1996) estimated in their seminal paper that the US federal state smoothed about 13 percent of shocks to regional output between 1963-90. Cross-border flows of capital income and credit markets smoothed another 62 percent of shocks. In another study, Mélitz and Zumer (2002) found that the central government absorbed about 20 percent of regional shocks to personal income in the United Kingdom, the US and France, while the share was lower in Canada. Finally, Furceri and Zdzienicka (2012) showed that risk sharing in the euro area is substantially lower than elsewhere. Furthermore, it is considerably lower during large downturns when it is most needed. Fiscal integration could therefore contribute to the stabilisation of the economic cycle in the euro area, in conjuction with other benefits, further development of cross-border credit and capital markets.

 Darvas (2010) warned that premature fiscal consolidation at the euroarea level would likely lead to these four side effects.



We therefore conclude that the overall euro-area fiscal stance, significant consolidation from 2011 to 2013, was inconsistent with the sizeable deterioration of the cyclical position. Lack of an authority responsible for the aggregate fiscal stance has therefore been a major handicap for the euro area [Darvas 2012b, Wolff 2012].

In addition to fiscal consolidation, another concern has been the adjustment of external imbalances. There has been significant progress on this. The previous current-account deficits of Spain and Italy are expected to turn to surpluses, and Spain's intra-euro real affective exchange rate has depreciated significantly (though Italy's has not)<sup>3</sup>.

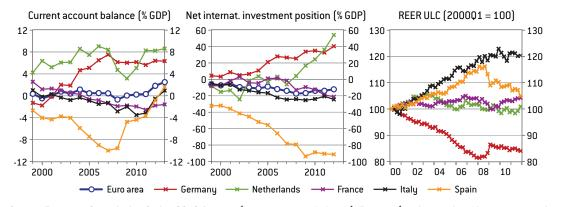
However, while Spain's export performance is indeed impressive (Italy's less so), it needs to be further improved and sustained. Also, it is not easy to determine the parts played by improved competitiveness and the collapse of domestic demand in the improvement of the trade balance4. Spain has a close to minus 90 percent of GDP net international investment position (NIIP), which is largely comprised of debt and is much larger than the 35 percent threshold in the Macroeconomic Imbalance Procedure (MIP). Therefore, Spain's trade balance should shift to a sizeable surplus in order to ensure external debt sustainability. Italy does not have a large negative NIIP, but its exports have long been losing market share and its economic growth was low even before the crisis. Real exchange rate depreciation could foster the development of the tradable sector, which in turn could improve overall economic growth as a larger share of the economy would face international competition, fostering productivity growth. Therefore, major adjustments still lie ahead. Since euro-area member states do not have a stand-alone currency, intra-euro adjustment is necessary (though not sufficient).

Finally, the weak state of domestic banking systems in southern Europe constrains access to credit. Non-performing loans continued to increase in Italy and Spain in 2012. Domestic problems are accentuated by the simultaneous re-nationalisation of banking systems. Foreign banks have significantly reduced their exposure to southern Europe and have therefore withdrawn a major source of bank funding (Figure 4 on the next page). Although cross-border intermediation has also decreased in stronger countries, this is less of a problem for them because they received a massive private capital inflow which also pushed down interest rates. Furthermore, the nature of the reduction of bank exposure to Germany and the Netherlands was more related to the Lehman Brothers crash, and exposure broadly stabilised soon after.

Based on these observations, we highlight five major challenges for the euro area:

- Aligning the aggregate fiscal stance of the euro area with the aggregate economic situation;
- Stimulating private investment and consumption;

Figure 3: Indicators of external imbalances



Source: European Commission Spring 2013 forecast (current account balance), Eurostat (net international investment position) and Darvas (2012a) (unit-labour cost based real effective exchange rate = REER ULC). Note: The REER was calculated against other euro-area partners. The REER considers the business sector excluding construction, real estate and agriculture, and was calculated using constant 2008Q1 sectoral weights in order to limit the impact of compositional changes on the REER.

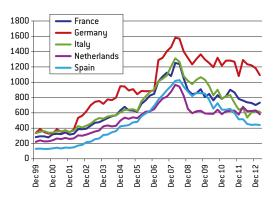
3. We note that in Spain, the major reason for the fall in ULC was massive layoffs (Darvas, 2012a), with adverse social consequences.

4. Using a simple accounting identity, it is possible to calculate the roles played by exports and imports in the improvement of the trade balance. For example, in the case of Spain, imports contributed by about two-thirds when constant-price data is used. But there were major changes in the terms of trade and current-price data suggests that exports had a two-third role. Beyond the accounting identity relating exports and imports to the trade balance, the impact of domestic demand collapse on both imports and exports are not known. For example, Esteves and Rua (2013) argue that there is a strong negative relationship between exports and domestic demand in a recession. Therefore, there is much controversy about the roles played by improved competitiveness and the collapse of domestic demand in the improve-

ment of the trade balance.



Figure 4: Foreign claims by European banks on selected countries (\$ billions), 1999Q4-2013Q1



Source: BIS.

- Reducing unemployment in the harder-hit countries by either creating jobs in those countries, or helping intra-EU mobility;
- Fostering the symmetric adjustment of intraeuro price/wage divergences and external imbalances;
- · Fully reversing financial fragmentation.

#### 3 THE JULY 2013 COUNCIL RECOMMENDATIONS

We now turn to the July 2013 Council recommendations, which are summarised in Table 1.

When assessing the Council recommendations, one has to bear in mind that they are required to comply with the euro area's new economic and fiscal governance framework. For example, even if a case can be made for a more active fiscal policy at the euro-area level, the revised Stability and Growth Pact and the Fiscal Compact (Treaty on Stability, Coordination and Governance in the Economic and Monetary Union) set limits on structural deficits<sup>5</sup>. Also, monetary policy is the responsibility of the independent European Central Bank and therefore the Council should not give recommendations that are related to the authority of the ECB. The recommendations therefore have to be assessed within the remits of the fiscal framework, while the governance framework itself has to be assessed separately (which is beyond the scope of this briefing paper).

We make the following observations:

1 A number of euro-area recommendations are not (or not properly) reflected in country-

specific recommendations. Specific examples are the aggregate fiscal stance of the euro area (see point 2 below), the adjustment of both current-account surpluses and deficits (point 7) and financial-sector repair (point 9). Who will be responsible for allocating among euroarea member states the tasks for the euro area if the Council does not do this? The countryspecific recommendations do not detail the contribution of the particular country to the implementation the euro-area recommendations. There has therefore been no improvement since Hallerberg, Marzinotto and Wolff (2012) concluded that "...the European Commission and Council issue... separate recommendations to the euro area. Still, this seems like an empty exercise. It is not clear who the euro-area recommendations are addressed to and who is supposed to implement them. Euro-area considerations should not be treated in a separate document, but should cut across all country-specific recommendations for euro-area countries."

The concept of the "aggregate fiscal stance of the euro area" is a largely empty concept. The recommendations call for an "aggregate fiscal stance for the euro area as a whole to ensure a growth friendly and differentiated fiscal policy". The rest of the recommendation suggests that the Eurogroup discusses the Commission's opinion of the draft budgetary plans of each member state of the euro area (which should reflect country-specific situations and must be in line with the Stability and Growth Pact) and how they interact. However, the recommendation does not specify the ideal aggregate fiscal stance of the euro area and therefore there is no way to allocate the ideal stance between countries. The adopted bottom-up approach will not ensure that the aggregate of the national actions of the 17 member states will coincide with the needs of the euro-area economy. Also, the country-specific suggestions do not consider the spillover effects from one country to other countries or the euro area as a whole.

In our view, mere coordination of fiscal policies will not achieve an optimal fiscal policy for the euro area, because national fiscal policies are

5. For a summary of EU's economic governance, see European Commission (2013).



approved by national parliaments, and national parliamentarians primarily consider their own countries, and not the euro area as a whole, when setting fiscal policy. Only the establishment of a euro-area fiscal institution responsible for managing the euro area's fiscal stance (financed ideally from direct tax revenues) would be able to achieve an adequate

- aggregate fiscal stance (Darvas, 2012b, Wolff, 2012).
- 3 Certain principles are not applied equally. As laid out in the document for the euro area, member states with "significant and potentially rising risk premia should limit deviations from the nominal balance targets even

	TABLE 1: SU	JMMARY OF JULY 20	013 MAIN RECOMME	ENDATIONS ADOPTE	D BY THE COUNCIL	
	Euro area	Germany	The Netherlands	France	Italy	Spain
Fiscal policy	Aggregate fiscal stance of the euro area should ensure growth-friendly and differ- entiated fiscal policy; Allow automatic stabilisers to function along adjustment path.	Preserve sound fiscal position	Correct excessive deficit by 2014 and achieve MT0 by 2015	Correct excessive deficit by 2015 and achieve MT0 by 2016	Deficit below 3 % in 2013; Achieve MTO by 2014	Correct excessive deficit by 2016 and achieve MTO by 2018
Demand management	Coordinate aggregate fiscal stance; Address employment crisis.	Promote wage growth by reducing high taxes and social security contributions.	Protect growth-sensitive public expenditure.	Growth friendly consolidation and tax reform.	Growth-friendly fiscal consolidation; Upgrade infrastructure.	Reduce government arrears
Labour market	Coordinate and monitor national reforms; Tackle the social conse- quences of the crisis and rising unemployment, in line with the Compact for Growth and Jobs and the EU Youth Guarantee.	Raise the educational achievement of disadvantaged people; Improve incentives to work for second-earners and lowskilled; Integrate long-term unemployed.	Increase labour market par- ticipation by reducing tax disincentives on labour and reforming employment pro- tection legislation.	Unemployment benefit system reform; Increase labour market par- ticipation (focus on older workers); Promote apprenticeships.	Increase labour market par- ticipation; Improve incentives to work for second-earners and low- skilled; Better targeting of social transfers.	Evaluate the need for fur- ther labour market reforms; Improve unemployment agencies; Youth guarantee; Active labour market policies to improve employability.
Product market/ business environment	Coordinate and monitor national reforms.	Stimulate competition in services.	(nothing)	Stimulate competition in services; Foster innovation and exports; Improve the business environment.	Stimulate competition in services; Growth-friendly tax reform (reduce taxes on labour and capi- tal; increase taxes on consump- tion, property and environment).	Stimulate competition in services; Improve the business environment.
Financial system	Assess reasons for differences in lending rates to SMEs; Stress tests and banking balance sheet repair; Burden sharing in bank recapitalisation; Credible fiscal backstop; Remove supervisory incentives for financial fragmentation; Accelerate banking union.	Pursue consolidation in the sector.	(nothing)	(nothing)	Extend good corporate governance; Asset-quality screening; Promote non-bank financing.	Recapitalise banks and promote non-bank financing.
Intra-euro area adjust- ment	Address national distortions to saving and investment in both current account deficit and surplus countries; Implement effectively the MIP.	(nothing)	(nothing)	Lower labour costs.	Labour market and wage setting reform to align productivity and wages.	Support schemes for inter- nationalisation of firms
Private debt	(nothing)	(nothing)	(nothing)	Reduce debt bias in corporate taxation.	Resolution of non-performing loans.	Reduce debt bias in corporate taxation; Review insolvency framework for companies & individuals.
Public finance man- agement	(nothing)	Implement debt brake in all Länder. Cost-effectiveness of healthcare spending; Efficiency of the tax system; Extend public procurement.	Pension, health and long- term care reform.	Reform of the relation between central and local governments; Cost-effectiveness of healthcare spending; Efficiency and simplifica- tion of the tax system; Public expenditure effi- ciency; Pension and health reform.	Efficiency and quality of public expenditures; Improve coordination between layers of government; Public expenditure efficiency; Extend public procurement; Improve tax collection.	Independent fiscal council by 2013; Reform local administration; Cost-effectiveness of healthcare spending; Efficiency of overall public administration; Remove indexation of public expenditures; Pension reform; Tax reform.
Other reforms			Housing rental market; Reduce mortgage tax deductibility.		Judicial system efficiency; Repress corruption; Improve EU fund management; Education reform; Fight tax evasion and the shadow economy.	Judicial system efficiency; Education reform; Housing rental market.
Source: Bruege	el based on official docu	ments.				



against worse-than-expected macroeconomic conditions". The risk premia of Italy and Spain are broadly similar. The quoted principle was probably applied to Italy ("Ensure that the deficit remains below 3% of GDP in 2013"), but not to Spain, a country (along with France and the Netherlands) that was given more time to meet the nominal deficit target of 3 percent of GDP. We note that it was the right decision to extend the deadline for meeting the nominal targets at a time when the economic situation became worse than expected, but it is unwise to set principles and to apply them differently in different countries.

- 4 The fiscal strategy continues to reflect a consolidation bias, which is not consistent with the economic situation of the euro area. We have noted that the euro area's challenging cyclical situation warrants a less-austere aggregate fiscal stance. But by recommending that Germany preserves its sound fiscal position, and that other countries pursue fiscal consolidation, the aggregate fiscal stance of the euro area will be too tight, even if the pace of consolidation at the euro-area aggregate level slows down<sup>6</sup>. According to the European Commission, Germany has met her medium term objectives (MTO) with a wide margin in the preventive arm of the Stability and Growth Pact (SGP) and is forecast to have a 0.3-0.4 percent of GDP structural budget surplus in 2013-14, well above the 0.5 percent structural deficit threshold of the Fiscal Compact. The deficit goals at the federal level under the national debt brake rule were also achieved well ahead of schedule. Therefore, the fiscal rules would have allowed more broad-based tax cuts to stimulate private investment and consumption and measures to increase public investment, but no such recommendations are made for Germany.
- 5 A major weakness is that demand management is only indirectly included in the euroarea recommendations, and the recommendation for Germany is feeble. The Council's proposal for coordinating the aggregate fiscal stance of the euro area and attempting to reduce unemployment may increase demand. However, we have already argued
- that the aggregate fiscal stance is largely an empty concept; furthermore, there was no direct recommendation for the euro area to increase demand, despite the continued decline in private consumption and investment. Among the five countries that we consider, only Germany received a suggestion that it should boost domestic demand. Yet while the actual text includes important policy goals, overall, it fails to emphasise the main point of stimulating aggregate private demand: "Sustain conditions that enable wage growth to support domestic demand. To this purpose, reduce high taxes and social security contributions, especially for low-wage earners and raise the educational achievement of disadvantaged people. Maintain appropriate activation and integration measures, especially for the long-term unemployed. Facilitate the transition from non-standard employment such as mini-jobs into more sustainable forms of employment. Take measures to improve incentives to work and the employability of workers, in particular for second earners and low-skilled, also with a view to improving their income. To this end, remove disincentives for second earners and further increase the availability of fulltime childcare facilities and allday schools." Reducing taxes and social security contributions are the right tools, but the sentence in which this suggestion is made also calls for the educational achievement of disadvantaged people to be raised, suggesting that this is a major channel for increased demand (with which we disagree). The rest of the paragraph emphasises the goal of increasing employment, which is of course important, but it is unlikely to contribute to a significant increase in domestic demand in a country in which both the labour-force participation rate and the employment rate are the second highest in the euro area, and in which the unemployment rate is at a two-decade low?.
- 6 Investment is not a priority. Related to the previous point, while the 2012 euro-area recommendations stated the goal of increasing public investment, this recommendation was not made in 2013. Also, no recommendations were made for Germany to increase public investment (which is among the lowest in the

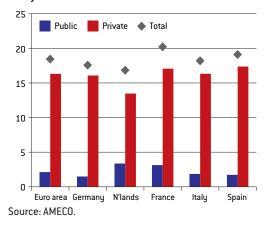
- 6. We also note that France has correctly not received a recommendation to implement public spending cuts, though it has one of the highest public spending ratio (relative to GDP) in the EU.
- 7. Among the 17 euro-area countries, the Netherlands had the highest labour force participation rate (79.3 percent) and the highest employment rate (72.5 percent) in 2012, followed by Germany (77.1 percent and 72.8 percent, respectively), while the euro-area averages are 72 percent and 63.8 percent.



euro area relative to GDP — see Figure 5) or to stimulate private investment (which is also among the lowest). We single out Germany here because it is the country with the largest external surpluses and could arguably benefit from more domestic sources of growth. Because of its size, its actions also have the most significant spillover effects on other countries.

7 According to the Council, the adjustment of intra-euro area competitiveness divergences and external imbalances should be largely one-sided, ie only deficit countries should adjust. One of the 2012 Council recommendations for Germany was "create conditions for wages to grow in line with productivity", yet even this suggestion was not ambitious enough, because it referred to future developments and not to the correction of past divergences. But the 2013 recommendations for Germany do not even mention the relationship of wages to productivity or the need for a more symmetric intra-euro adjustment, but provide only a general comment on wage growth, as we noted in point 5. The recommendations for Germany and the Netherlands also fail to mention these countries' current-account surpluses, which are larger than the threshold in the MIP8. The European Commission's background document for Germany does say that Germany and the rest of the euro area would benefit from the unwinding of current account surpluses in Germany, but this is said very cautiously and hidden somewhere in a 30page working document and this issue is not

Figure 5: Gross fixed capital formation (% of GDP) in 2012



addressed in the country-specific recommendations<sup>9</sup>.

We note that symmetric intra-euro area price adjustments would be necessary not just for rebalancing price-competitiveness between euro-area deficit and surplus countries, but also for public debt sustainability. Competitiveness adjustment in deficit countries requires persistently lower inflation than in major trading partners, but low inflation worsens public debt sustainability. When inflation in surplus countries is low (eg below two percent), inflation has to be even lower in southern Europe, undermining debt sustainability (Darvas, 2013b). The Council recommendations also do not consider this important interplay between intra-euro adjustment and public debt sustainability.

The country-specific recommendations highlight the need for domestic markets to be opened to greater competition, particularly in the service sectors and in public procurement, but lack EU level initiatives. The recommendations rightly stress the significant potential growth that could be stimulated by opening up regulated professions, which are generally protected by high barriers to entry. But the recommendations focus on country-specific solutions. However, associations of professionals have powerful tools for lobbying national parliaments; these tools have traditionally been used to shield professions from external competition, making national progress slow and often incomplete. It is therefore desirable to promote complementary initiatives at the EU level in order to speed-up the convergence of professional services regulation in member states, and to increase domestic competition. The 2006 Services Directive could serve that purpose, but additional effort at EU level is needed in order to promote the effective and uniform implementation of the Directive throughout Europe. Likewise, the recommendations rightly stress the need for an increase in competition in network industries, such as telecommunications, energy and transport and, particularly, railway services. It appears however that a key role in the opening of national markets to competition should be

8. Note that the MIP
thresholds for current
account balances are
asymmetric: plus 6 percent
of GDP for surpluses and
minus 4 percent of GDP for
deficits (considering the 3
year backward moving
average of the current
account balance as percent
of GDP).

9. We also note that in 2011 and 2012 Germany became the country with the largest current account surplus in the world, ahead of China.



played at an EU level, by reducing single market fragmentation and stimulating cross-border competition<sup>10</sup>.

9 The suggestions for financial sector repair go in the right direction, but remain too timid. Although the euro-area recommendations include a call to limit national supervisory incentives for re-nationalisation of bank assets and liabilities, this is absent from the country-specific recommendations. Another issue that is not properly addressed is the general undercapitalisation of the European banking system, which extends to the core countries. The US banking system remains better capitalised, although the euro area should arguably aim even higher.

- 10 The most comprehensive recommendations are on structural reforms aimed at improving the functioning of labour and product markets and making the business environment more growth-friendly. There are several specific suggestions for, for example, France, Italy and Spain on complementing labour market reforms. These are important questions to be addressed to ensure the long-run viability of the monetary union and national social contracts.
- 11 Recommendations on improving public finance management all point toward the right goals. Several countries are told to improve the efficiency and quality of their public expenditures, including healthcare and pension reform, to extend public procurement, to complement national fiscal governance frameworks and to reform the relationship between central and local governments.

Based on these observations, we therefore conclude that the main priorities of the Council's country-specific recommendations are:

- Complete fiscal consolidation, with a view to the composition of the adjustment ('growth friendly');
- · Reform of labour markets;
- To stimulate competition in services and improve the business environment;
- To improve public finance management

through institutional reforms.

Meanwhile, the following areas are not a priority in country-specific recommendations in an appropriate way:

- · Demand management;
- Symmetric intra-euro area competitiveness and current-account adjustment (even though the euro-area recommendations underline the importance of adjustment of both current account surpluses and deficits);
- Repair and reform of the financial system (even though the euro-area recommendations emphasise the importance of bank balancesheet clean-up, recapitalisation and the removal of national supervisory barriers to financial integration).

Therefore, even considering the limitations inherent in the European economic governance framework, the July 2013 Council recommendations do not go far enough in addressing a number of important challenges. Furthermore, certain tasks that pertain to the national authority are assigned to the euro area with little prospect of meaningful action.

Table 2 in the Annex summarises the IMF's July/August recommendations as concluded in its Article IV consultations<sup>11</sup>. While the IMF uses careful language, does not suggest a radical departure from current policies and could have been more ambitious in certain aspects, in our assessment the IMF recommendations better correspond to the economic situation of the euro area than the Council's recommendations. The IMF favours a less-austere fiscal stance for the euro area (such as welcoming a modest loosening in Germany and suggesting a recalibration of fiscal policies if growth does not strengthen as envisioned; no further fiscal consolidation in 2013 in the Netherlands; some easing in France), suggests measures to achieve a more symmetrical intraeuro area adjustment (such as increasing the wage share and higher consumption and investment in surplus countries), and makes countryspecific suggestions for financial-sector repair, in addition the overall suggestions for the euro area.

10. This assessment was made by Mario Mariniello.

11. We note that Article IV recommendations reflect the opinion of IMF staff, and not necessarily the decision making bodies of the IMF.



#### 4 CONCLUSIONS

The July 2013 Council recommendations for the euro area and for its member states recognise a number of fiscal and macrostructural challenges but do not go far enough in exploiting the policy options offered by the European economic governance framework.

The recommendations are most comprehensive when they deal with structural reforms, including labour market reform and fiscal governance. The recommendations also rightly stress the significant potential growth that could be stimulated by opening domestic markets to greater competition, particularly in the service sectors, though several regulatory issues are delegated to the national level when EU-level initiatives are also needed.

The opposite is true for macroeconomic policies: certain suggestions are made for the euro area, such as achieving an adequate aggregate fiscal stance in the euro area, symmetric adjustment of intra-euro area imbalances and financial sector repair, but these suggestions are not (or not properly) reflected in the country-specific recommendations. It is therefore unclear who will implement the euro-area recommendations.

- The concept of "aggregate fiscal stance of the euro area" has no implications for policy, because the optimal fiscal stance of the euro area is not defined and each country is advised to implement its own fiscal strategy, without any regard to its impact on the rest of the euro area.
- Demand management receives almost no attention at a time when private consumption and investment is falling in the euro area and the output gap is largely negative. In our view, fiscal consolidation has to continue in those countries that have high public debts and deficits, like Spain, but those countries, like Germany, that have over-performed against the European and national fiscal targets, should have been advised to boost private and public investment.
- The country-specific Council recommendations do not place enough importance on symmetric intra-euro area competitiveness and currentaccount adjustments. This shortcoming will make adjustment in former deficit countries much more difficult. Furthermore, lack of symmetric price adjustment will worsen public debt sustainability in southern Europe.
- Suggestions for the repair and reform of the financial sector are also too timid, and the country-specific recommendations largely

#### **BOX 2: ENERGY SECTOR RECOMMENDATIONS**

The Council's structural recommendations also include suggestions for the energy sector, and highlight a number of serious short-term issues, such as the tariff deficits in Spain, high renewables cost in Germany and inadequate national and/or international networks in France, Germany, Italy and Spain.

However, important long-term developments that undermine the functioning of the internal energy market are not addressed. France and Germany are moving ahead with the implementation of national capacity mechanisms that might result in national schemes driving investment, instead of a European market incentivising the most economic solution. Nor do the Council's recommendations address the direct and indirect inefficiencies of national renewable support schemes — compared to using existing cooperation tools. Developments like the discussion on a special coal tax in the Netherlands, which would undermine the EU emissions trading system — the cornerstone of European decarbonisation efforts — are also not on the Council's radar screen. Finally, volatile and uncoordinated national energy policymaking that lacks a clear vision about how energy investments should be remunerated in the future are not discussed. Such *ad-hoc* measures not only make the sector 'uninvestable' but also prevent the development of a stable European regulatory framework.

Overall, the Council documents do not address the worrying trends of divergence in the European internal energy market<sup>12</sup>.

This box was prepared by Georg Zachmann.

12. See Zachmann (2013) for a blueprint on how to reap significant benefits from an integrated European electricity market.



miss the national to-do list corresponding to the euro-area recommendations on bank balancesheet clean-up, bank recapitalisation and reversing financial fragmentation.

While the IMF's July/August 2013 recommendations could have been more ambitious in certain aspects, still, they better correspond to the euro area's economic situation by favouring a less-austere fiscal stance, more symmetric intra-euro area adjustment, and by making country-specific suggestions for financial sector repair.

The President of the Euro Group is in a difficult position to facilitate the collective and individual actions of the euro area's member states. If a

country is in a somewhat better economic situation than the rest of the euro area (eg Germany), it is difficult to convince its leaders and parliamentarians that they should implement certain measures (partly) for the sake of other countries. Conversely, a country in a worse economic situation than the rest of the euro area (eg Italy) might not have the fiscal space to address its own demand-shortage problem. Overall, this renders the euro area's aggregate fiscal stance overly tight. These inherent difficulties highlight the incompleteness of the euro area's economic governance framework and underline the need for further reforms, including the establishment of a fiscal authority responsible for the management of the euro area's aggregate fiscal stance.

#### **REFERENCES**

Asdrubali, Pierfederico, Bent E. Sorensen and Oved Yosha (1996) 'Channels of Interstate Risk Sharing: United States 1963-1990', *The Quarterly Journal of Economics*, vol 111, pp1081–1110

Auerbach, Alan J. and Yuriy Gorodnichenko (2012) 'Measuring the output responses to fiscal policy', American Economic Journal: Economic Policy, vol 4, 1–27.

Buti, Marco and Nicolas Carnot (2013) 'The debate on fiscal policy in Europe: beyond the austerity myth', ECFIN Economic Brief, Issue 20.

Cwik, Tobias and Volker Wieland (2011) 'Keynesian government spending multipliers and spillovers in the euro area', *Economic Policy*, vol 25, 493–549.

Darvas, Zsolt (2010), 'Europe's role in global imbalances', July, *Bruegel blog*, http://www.bruegel.org/nc/blog/detail/article/45-europes-role-in-global-imbalances/

Darvas, Zsolt (2012a), 'Compositional effects on productivity, labour cost and export adjustments', Policy Contribution 2012/11, Bruegel

Darvas, Zsolt (2012b), 'Euro crisis: ten roots but fewer solutions', *Policy Contribution* 2012/17, Bruegel

Darvas, Zsolt (2013a), 'A new direction for euro-area macro policies', 1 March, *Bruegel blog*, http://www.bruegel.org/nc/blog/detail/article/1032-a-new-direction-for-euro-area-macro-policies/

Darvas, Zsolt (2013b), 'The euro area's tightrope walk: debt and competitiveness in Italy and Spain', Policy Contribution 2013/11, Bruegel

Esteves, Paulo Soares and António Rua (2013) 'Is there a role for domestic demand pressure on export performance?' Working Paper 03/2013, Banco De Portugal

European Commission (2013) 'The EU's economic governance explained', MEM0/13/318, http://europa.eu/rapid/press-release\_MEM0-13-318\_en.htm?locale=en

European Parliament (2013) 'Table 2A on Country Specific Recommendations 2013 for Euro Area Member States and the Euro Area as a whole', 17 July, DG Internal Policies, Directorate for Economic and Scientific Policies, Economic Governance Support Unit, European Parliament,

http://www.europarl.europa.eu/committees/en/econ/publications.html?id=EC0N00011#menuzone

Ferrero, Andrea (2009) 'Fiscal and monetary rules for a currency union', *Journal of International Economics*, vol 77, 1–10



- Furceri, Davide and Aleksandra Zdzienicka (2012) 'The euro area crisis: need for a supranational fiscal risk sharing mechanism?' mimeo, available at http://www.hkimr.org/uploads/conference detail/1143/furcerizdzienicka .pdf
- Galí, Jordi and Tommaso Monacelli (2008) 'Optimal monetary and fiscal policy in a currency union', Journal of International Economics, vol 76, 116–132
- Hallerberg, Mark, Benedicta Marzinotto and Guntram B. Wolff (2012a), 'An assessment of the European Semester', IP/A/ECON/ST/2010-24, Directorate General for Internal Policies, Policy Department A, Economic and Scientific Policy, European Parliament
- Hallerberg, Mark, Benedicta Marzinotto and Guntran B. Wolff (2012b), 'On the effectiveness and legitimacy of EU economic policies', *Policy Brief* 2012/4, Bruegel
- Hebous, Shafik and Tom Zimmermann (2013) 'Estimating the effects of coordinated fiscal actions in the euro area', *European Economic Review*, vol 58, 110–121.
- Krugman, Paul R. (1998) 'It's baaack: Japan's slump and the return of the liquidity trap', *Brookings Papers on Economic Activity*, vol 2, 137–205.
- Mankiw, N. Gregory and Matthew Weinzierl (2011) 'An exploration of optimal stabilization policy', Brookings Papers on Economic Activity, vol 42, 209–272.
- Melitz, Jacques and Frederic Zumer (2002) 'Regional redistribution and stabilization by the center in Canada, France, the UK and the US: a reassessment and new tests', *Journal of Public Economics*, vol 86, 263–286.
- Wolff, Guntram B. (2012), 'A budget for Europe's monetary union', *Policy Contribution* 2012/22, Bruegel
- Zachmann, Georg (2013), 'Electricity without borders: a plan to make the internal market work', Blueprint 20, Bruegel



#### ANNEX: IMF Article IV recommendations for the euro area

		TABLE 2: SUMMARY OF	SUMMARY OF JULY/AUGUST 2013 MAIN RECOMMENDATIONS BY THE IMF	N RECOMMENDATIONS B	IY THE IMF	
	Euro area	Germany	Netherlands	France	Italy	Spain
Fiscal policy	Define and assess fiscal consolida- tion in structural terms; Even revised deadlines may be too strict for some countries; Credible medium-term frameworks needed to counteract slower short- term consolidation.	A projected modest loosening in 2013 is appropriate; The fiscal stance is appropriate; Fiscal over-performance to be avoided; If growth disappoints, fiscal policies need to be recalibrated.	Fiscal policies should focus on structural targets and allow auto- matic stabilizers to operate; No further consolidation for 2013.	2014 consolidation should be eased; Recrient towards expenditure containment; Medium term: tighter spending control by local authorities and improved efficiency of social spending.	Rebalance adjustment to supportgrowth; Favour spending cuts offset by tax decreases; Broaden tax base (keep propenty tax); Combat tax evasion; Binding multi-gaer expenditure ceilings; Inde pendent budget office.	Consolidation should continue in a gradual and growth-friendly fashion.
Demand management	Stronger ECB policies (forward guidance, ratecuts, lower haircuts, new LIROs, assetpurchases); Do not react to further negative surprises by tighter fiscal policy; Reducing general euro area uncertainty would catalyse investment.	See above; Financial reform should promote domestic investment.	(see above)	Undertake a growth friendly tax reform to support the consolidation.	Accelerate payment of government arrears; Increase public investment.	Nominal (and possibly even structural) targets should be flexible if growth disappoints.
Labour market	Tackle labour market dualism; Foster migration.	Lower the tax wedge, in particular for the low skilled; Improve quality and availability of early childhood education; Review the family policy to improve its efficiency	Reduce duality; Limit unemployment benefits to two years; Pension reform.	Tackle cost of labour; Reduce bite of minimum wage; Reduce inactivity traps for young and low-skilled workers; Better job search.	Raise low employment, especially among the young and women; Reduce duality; Lower taxes on second earners; Encourage firm level flexibility.	Increase firms' flexibility; Reduce duality; Enhanceopportunities for unemployed, Social agreement combining employment promises, wage mod- eration and fiscal incentives.
Product market/ business environment	Product market/ Promote single market (e.g. via business services directive); environment Promote new FIAs; Flexibility at the firm level; Lower barriers to entry and exit.	Remove disincentives to invest in higher risk, higher growth sectors; Promote widespread use of ICT; Accelerate the integration of pan-European transportation and energy networks and increase competition in network industries.	Distortions in housing market need to be eliminated; Support basic research and education.	Distortions in housing market need Liberalise product market, in particto be eliminated; Support basic research and education.	Reduce high entry barriers and regulations (particularly in services); Reduce high cost of energy; Enact privatisation agenda; Legal reform.	Enact proposed reforms to remove regulation that fragments markets, promote entrepreneurship and professional services
Financial system	Support credit provision to SMEs (ECB, EIB, EC); Asset quality review followed by recapitalisation; Agreeona common backstop (ESM?); Finalise SSM; Introduce SRM; Clarity bail-in rules.	Continue reforms, Raise capital levels.	Recapitalisation and reduced reliance on wholesale funding necessary.	Tax incentives on financial products should be better aligned with bank regulatory objectives.	Increase tax deductibility of loan losses; Ensure adequate capital and liquidity buffers; Enhance corporate governance; Support SME financing.	Increase capital; Clean up loan books; Remove credit supply constraints.
Intra-euro area adjustment	The adjustment so far has been somewhat asymmetric; Further adjustments in relative prices and sizeable real exchange rate depreciations [5-15 percent] necessary for some peripheral countries; Surplus countries need to increase productivity in non-tradables to increase consumption; investment would increase if euro-area uncertainty is reduced; Deficit countries need to continue the reallocation of resources to the tradable sector (lower costs, implement structural reforms, repair banks).	Income.	(nothing)	Tackle labour costs; Risk of falling behind southern crises that are experiencing large competitiveness gains.		So far, little devaluation relative to euro area, which would be helpful to; Improve competitiveness.
Private debt	Resolve private sector bad debt; Use insolvency procedures more boldly.		(nothing)	[nothing]	Accelerate write-off of bad loans; Expedite the judicial process of write-downs.	Reform insolvency regime to incentivise write-offs and corporate balance sheet clean-up.

Source: Bruegel based on official documents. Note: the Dutch document is from March 2013; all other documents are from July/August 2013.